



OKLAHOMA HORSE RACING COMMISSION AUDIT REPORT OF GAMING OPERATIONS WILL ROGERS DOWNS AND REMINGTON PARK

Contract Audit

August 2023

Cindy Byrd, CPA
State Auditor & Inspector

OKLAHOMA HORSE RACING COMMISSION AUDIT REPORT OF GAMING OPERATIONS WILL ROGERS DOWNS AND REMINGTON PARK AUGUST 2023



Cindy Byrd, CPA | State Auditor & Inspector

2300 N. Lincoln Blvd., Room 123, Oklahoma City, OK 73105 | 405.521.3495 | www.sai.ok.gov

September 18, 2023

TO THE MEMBERS OF THE OKLAHOMA HORSE RACING COMMISSION

Transmitted herewith is the Audit Report of Gaming Operations for Will Rogers Downs and Remington Park for the month of August 2023. The report is the result of our monitoring and data accumulation in accordance with the State Auditor and Inspector's contract with the Oklahoma Horse Racing Commission (OHRC) and Title 3A of the Oklahoma Statutes for Gaming.

The goal of the State Auditor and Inspector is to promote accountability and fiscal integrity in state and local government. Maintaining our independence as we provide this service to the taxpayers of Oklahoma is of utmost importance.

We wish to take this opportunity to express our appreciation for the assistance and cooperation extended to our Office during our engagement.

Sincerely,

CINDY BYRD, CPA

OKLAHOMA STATE AUDITOR & INSPECTOR

TABLE OF CONTENTS

	PAGE
STATE AUDITOR AND INSPECTOR LETTER	4
TOTAL GAMING REVENUE	5
COMPARISON OF PRIOR MONTH AND PRIOR YEAR	6
YEAR TO DATE GAMING TOTALS	7
WILL ROGERS DOWNS REVENUE	8
REMINGTON PARK REVENUE	9
PRIOR TWEI VE MONTH GRAPH	10



Cindy Byrd, CPA | State Auditor & Inspector

2300 N. Lincoln Blvd., Room 123, Oklahoma City, OK 73105 | 405.521.3495 | www.sai.ok.gov

TO THE MEMBERS OF THE OKLAHOMA HORSE RACING COMMISSION

We performed an audit in accordance with the OHRC Gaming Contract and Title 3A of the Oklahoma Statutes for Gaming. The information presented in this report is derived from gaming data obtained from the gaming vendors and licensees located at Will Rogers Downs and Remington Park for the month of August 2023.

Because our procedures do not constitute an audit conducted in accordance with generally accepted auditing standards, we do not express such an opinion on the information. This report relates only to this information and does not extend to any financial statements of the racetracks or racinos.

In planning and performing these procedures, we considered the internal control structure of the gaming departments; however, our procedures were substantially less in scope than the procedures we would have applied if we had been engaged to express an opinion on the internal controls. Accordingly, we do not express an opinion on their internal control structure.

Sincerely,

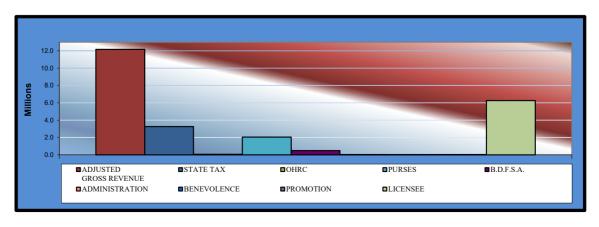
CINDY BYRD, CPA

OKLAHOMA STATE AUDITOR & INSPECTOR

September 18, 2023

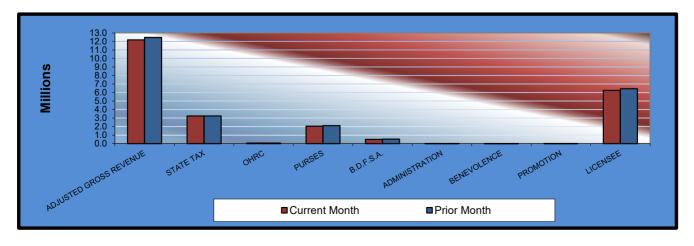
Gaming at Oklahoma Horse Racing Tracks Will Rogers Downs and Remington Park Total Gaming Revenue August 2023

	<u>TOTAL</u>	WILL ROGERS DOWNS	REMINGTON PARK
Gaming Days This Month	62	31	31
Adjusted Gross Revenue	<u>\$12,171,962.15</u>	<u>\$1,986,748.15</u>	\$10,185,214.00
State Tax			
General Revenue Fund	390,508.67	23,840.97	366,667.70
Education Reform	2,863,730.34	174,833.84	2,688,896.50
Oklahoma Horse Racing Commission	60,859.82	9,933.74	50,926.08
Purse Fund			
<u>Purses</u>			
Thoroughbred	1,066,770.90	257,110.05	809,660.85
Quarterhorse	873,562.36	235,388.68	638,173.68
Paint & Appaloosa	104,103.02	26,154.30	77,948.72
Breeding Development Fund			
Special Account			
Thoroughbred	202,014.80	31,030.52	170,984.28
Quarterhorse	268,344.77	23,937.83	244,406.94
Paint & Appaloosa	22,775.56	2,659.76	20,115.80
<u>Administration</u>			
Thoroughbred	13,013.19	2,955.29	10,057.90
Quarterhorse	11,711.87	2,659.76	9,052.11
Paint & Appaloosa	1,301.32	295.53	1,005.79
Benevolence	2 522 52	4 477 04	5 000 05
Thoroughbred	6,506.59	1,477.64	5,028.95
Quarterhorse	5,855.93	1,329.88	4,526.05
Paint & Appaloosa	650.65	147.76	502.89
<u>Promotions</u>	12 012 10	2.055.20	40.057.00
Thoroughbred	13,013.19 11,711.87	2,955.29	10,057.90
Quarterhorse		2,659.76 295.53	9,052.11
Paint & Appaloosa	1,301.32	290.03	1,005.79
Licensee	\$6,254,225.98	\$1,187,082.02	\$5,067,143.96



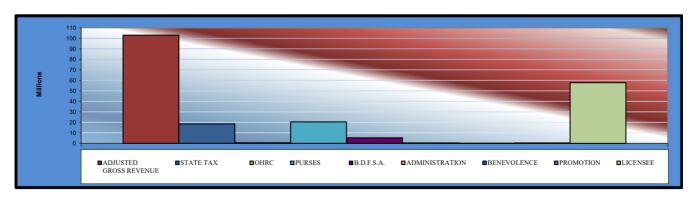
Gaming at Oklahoma Horse Racing Tracks Will Rogers Downs and Remington Park Comparison of Prior Month and Prior Year August 2023

	TOTAL	PRIOR MONTH	% CHANGE	August 2022	% CHANGE
Gaming Days	62	62	0.00%	62	0.00%
Adjusted Gross Revenue	\$12,171,962.15	\$12,466,735.06	-2.36%	\$12,686,235.15	-4.05%
State Tax					
General Revenue Fund	390,508.67	389,119.03	0.36%	413,569.75	-5.58%
Education Reform	2,863,730.34	2,853,539.56	0.36%	3,032,844.84	-5.58%
Oklahoma Horse Racing					
Commission	60,859.82	62,333.66	-2.36%	63,431.18	-4.05%
Purse Fund					
<u>Purses</u>					
Thoroughbred	1,066,770.90	1,108,531.98	-3.77%	1,098,194.38	-2.86%
Quarterhorse	873,562.36	903,412.67	-3.30%	895,208.51	-2.42%
Paint & Appaloosa	104,103.02	107,992.23	-3.60%	106,994.60	-2.70%
Breeding Development Fund					
Special Account					
Thoroughbred	202,014.80	213,012.83	-5.16%	210,869.60	-4.20%
Quarterhorse	268,344.77	285,977.64	-6.17%	282,949.06	-5.16%
Paint & Appaloosa	22,775.56	24,162.24	-5.74%	23,911.80	-4.75%
<u>Administration</u>					
Thoroughbred	13,013.19	13,554.31	-3.99%	13,426.29	-3.08%
Quarterhorse	11,711.87	12,198.88	-3.99%	12,083.67	-3.08%
Paint & Appaloosa	1,301.32	1,355.43	-3.99%	1,342.63	-3.08%
<u>Benevolence</u>					
Thoroughbred	6,506.59	6,777.16	-3.99%	6,713.15	-3.08%
Quarterhorse	5,855.93	6,099.44	-3.99%	6,041.83	-3.08%
Paint & Appaloosa	650.65	677.72	-3.99%	671.31	-3.08%
<u>Promotions</u>					
Thoroughbred	13,013.19	13,554.31	-3.99%	13,426.29	-3.08%
Quarterhorse	11,711.87	12,198.88	-3.99%	12,083.67	-3.08%
Paint & Appaloosa	1,301.32	1,355.43	-3.99%	1,342.63	-3.08%
Licensee	\$6,254,225.98	\$6,450,881.66	-3.05%	\$6,491,129.96	-3.65%



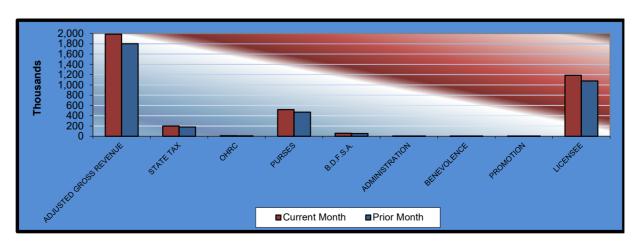
Gaming at Oklahoma Horse Racing Tracks Will Rogers Downs and Remington Park Year to Date Gaming Totals Comparison August 2023

	WILL ROGERS	REMINGTON	2023	2022	%
	DOWNS	PARK	TOTAL	TOTAL	CHANGE
Gaming Days This Year	243	243	486	486	0.00%
Adjusted Gross Revenue	<u>\$14,879,698.81</u>	\$88,106,763.78	\$102,986,462.59	<u>\$101,794,889.13</u>	1.17%
State Tax					
General Revenue Fund	178,556.37	2,031,843.50	2,210,399.87	2,173,272.32	1.71%
Education Reform	1,309,413.50	14,900,185.63	16,209,599.13	15,937,330.55	1.71%
Oklahoma Horse Racing Commission	74,398.50	440,533.82	514,932.32	508,974.44	1.17%
Purse Fund					
<u>Purses</u>					
Thoroughbred	1,708,119.03	9,016,437.06	10,724,556.09	10,617,799.20	1.01%
Quarterhorse	1,563,812.43	7,106,744.50	8,670,556.93	8,582,446.17	1.03%
Paint & Appaloosa	173,756.96	868,042.11	1,041,799.07	1,031,351.45	1.01%
Breeding Development Fund					
Special Account					
Thoroughbred	206,152.29	1,904,092.30	2,110,244.59	2,090,517.79	0.94%
Quarterhorse	159,031.77	2,721,731.93	2,880,763.70	2,855,039.11	0.90%
Paint & Appaloosa	17,670.19	224,010.85	241,681.04	239,480.28	0.92%
<u>Administration</u>					
Thoroughbred	19,633.57	112,005.44	131,639.01	130,341.71	1.00%
Quarterhorse	17,670.19	100,804.88	118,475.07	117,307.56	1.00%
Paint & Appaloosa	1,963.35	11,200.53	13,163.88	13,034.17	1.00%
<u>Benevolence</u>					
Thoroughbred	9,816.76	56,002.71	65,819.47	65,170.86	1.00%
Quarterhorse	8,835.09	50,402.44	59,237.53	58,653.77	1.00%
Paint & Appaloosa	981.68	5,600.27	6,581.95	6,517.08	1.00%
<u>Promotions</u>					
Thoroughbred	19,633.57	112,005.44	131,639.01	130,341.71	1.00%
Quarterhorse	17,670.19	100,804.88	118,475.07	117,307.56	1.00%
Paint & Appaloosa	1,963.35	11,200.53	13,163.88	13,034.17	1.00%
Licensee	\$9,390,620.02	\$48,333,114.96	\$57,723,734.98	\$57,106,969.23	1.08%



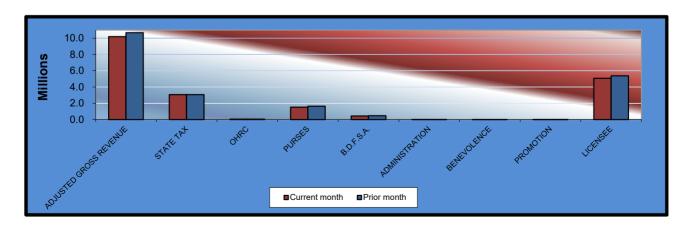
Gaming at Oklahoma Horse Racing Tracks Will Rogers Downs and Remington Park Will Rogers Downs Revenue August 2023

Will Rogers Downs	CURRENT MONTH	PRIOR MONTH	% CHANGE	August <u>2022</u>	% CHANGE
Gaming Days	31	31	0.00%	31	0.00%
Adjusted Gross Revenue	\$1,986,748.15	\$1,800,684.40	10.33%	\$1,797,279.79	10.54%
State Tax	00.040.07	04 000 04	40.000/	04 507 00	40 540/
General Revenue Fund Education Reform	23,840.97	21,608.21	10.33%	21,567.36	10.54%
Education Reform	174,833.84	158,460.23	10.33%	158,160.62	10.54%
Oklahoma Horse Racing					
Commission	9,933.74	9,003.42	10.33%	8,986.40	10.54%
Purse Fund					
Purses					
Thoroughbred	257,110.05	233,031.07	10.33%	232,590.48	10.54%
Quarterhorse	235,388.68	213,343.95	10.33%	212,940.59	10.54%
Paint & Appaloosa	26,154.30	23,704.88	10.33%	23,660.06	10.54%
Breeding Development Fund					
Special Account					
Thoroughbred	31,030.52	28,124.44	10.33%	28,071.26	10.54%
Quarterhorse	23,937.83	21,696.00	10.33%	21,654.97	10.54%
Paint & Appaloosa	2,659.76	2,410.67	10.33%	2,406.11	10.54%
<u>Administration</u>					
Thoroughbred	2,955.29	2,678.52	10.33%	2,673.45	10.54%
Quarterhorse	2,659.76	2,410.67	10.33%	2,406.11	10.54%
Paint & Appaloosa	295.53	267.85	10.33%	267.35	10.54%
<u>Benevolence</u>					
Thoroughbred	1,477.64	1,339.26	10.33%	1,336.73	10.54%
Quarterhorse	1,329.88	1,205.33	10.33%	1,203.05	10.54%
Paint & Appaloosa	147.76	133.93	10.33%	133.67	10.54%
<u>Promotions</u>			40.000/		40 = 40/
Thoroughbred	2,955.29	2,678.52	10.33%	2,673.45	10.54%
Quarterhorse	2,659.76	2,410.67	10.33%	2,406.11	10.54%
Paint & Appaloosa	295.53	267.85	10.33%	267.35	10.54%
Licensee	\$1,187,082.02	\$1,075,908.93	10.33%	\$1,073,874.67	10.54%



Gaming at Oklahoma Horse Racing Tracks Will Rogers Downs and Remington Park Remington Park Revenue August 2023

Remington Park	CURRENT MONTH	PRIOR MONTH	% <u>CHANGE</u>	August 2022	% CHANGE
Gaming Days	31	31	0.00%	31	0.00%
Adjusted Gross Revenue	10,185,214.00	\$10,666,050.66	-4.51%	\$10,888,955.36	-6.46%
State Tax					
General Revenue Fund	366,667.70	367,510.82	-0.23%	392,002.39	-6.46%
Education Reform	2,688,896.50	2,695,079.33	-0.23%	2,874,684.22	-6.46%
Oklahoma Horse Racing					
Commission	50,926.08	53,330.24	-4.51%	54,444.78	-6.46%
Purse Fund					
Purses					
Thoroughbred	809,660.85	875,500.91	-7.52%	865,603.90	-6.46%
Quarterhorse	638,173.68	690,068.72	-7.52%	682,267.92	-6.46%
Paint & Appaloosa	77,948.72	84,287.35	-7.52%	83,334.54	-6.46%
Breeding Development Fund	,	0.,2000	110270	33,33	0075
Special Account					
Thoroughbred	170.984.28	184,888.39	-7.52%	182.798.34	-6.46%
Quarterhorse	244,406.94	264,281.64	-7.52%	261,294.09	-6.46%
Paint & Appaloosa	20,115.80	21,751.57	-7.52%	21,505.69	-6.46%
Administration	.,	,		,	
Thoroughbred	10.057.90	10.875.79	-7.52%	10.752.84	-6.46%
Quarterhorse	9,052.11	9,788.21	-7.52%	9,677.56	-6.46%
Paint & Appaloosa	1,005.79	1,087.58	-7.52%	1,075.28	-6.46%
Benevolence					
Thoroughbred	5,028.95	5,437.90	-7.52%	5,376.42	-6.46%
Quarterhorse	4,526.05	4,894.11	-7.52%	4,838.78	-6.46%
Paint & Appaloosa	502.89	543.79	-7.52%	537.64	-6.46%
<u>Promotions</u>					
Thoroughbred	10,057.90	10,875.79	-7.52%	10,752.84	-6.46%
Quarterhorse	9,052.11	9,788.21	-7.52%	9,677.56	-6.46%
Paint & Appaloosa	1,005.79	1,087.58	-7.52%	1,075.28	-6.46%
Licensee	\$5,067,143.96	\$5,374,972.73	-5.73%	\$5,417,255.29	-6.46%



Gaming at Oklahoma Horse Racing Tracks Will Rogers Downs and Remington Park Prior Twelve Month Graph August 2023

